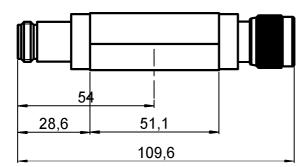
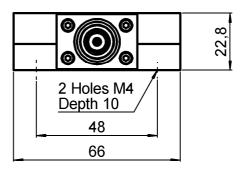
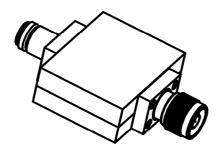
N ATTENUATOR 30 DB 3 GHZ 50W

R417.030.130

Series : **ATTENUATOR**







All dimensions are in mm.



COMPONENTS	MATERIALS	PLATING(μm)
BODY MALE CENTER CONTACT FEMALE CENTER CONTACT OUTER CONTACT	STAINLESS STEEL BERYLLIUM COPPER BERYLLIUM COPPER	PASSIVATED GOLD 2.5 OVER NICKEL 1 GOLD 2.5 OVER NICKEL 1
INSULATOR GASKET SUBSTRATE RESISTOR OTHERS PARTS	PTFE SILICONE RUBBER ALUMINA THICK FILM ALUMINIUM	BLACK PAINTING

Issue: 0840 A

In the effort to improve our products, we reserve the right to make changes judged to be necessary.



N ATTENUATOR 30 DB 3 GHZ 50W

R417.030.130

Series: ATTENUATOR

ELECTRICAL CHARACTERISTICS

Frequency (GHz)	DC - 1	1 - 2	2 - 3
V.S.W.R (≤)	1.10	1.25	1.35
Deviation(±dB)	2.00	2.00	2.00

Operating Frequency Range	DC - 3	GHz
Impedance	50	Ω
Nominal Attenuation	30	dB
Peak power at 25°C (1µs, 1% ₀)	5000	W
Average power at 25°C		W (Free Air Cooled)
	50	W (Conduction Cooled)
For conduction cooling, a plate 500 cm ² x 3 mm(78 sq in*1/8) min, is required		

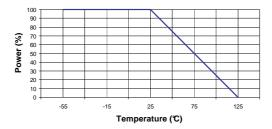
MECHANICAL CHARACTERISTICS

Connectors	N	Male Female	MIL-C 39012
Weight	294,0200 g		

ENVIRONMENTAL CHARACTERISTICS

Operating temperature range	-55 /+125 °C
Storage temperature range	-55 /+125 °C

Power derating Versus temperature



SPECIFICATION

OTHER CHARACTERISTICS

